

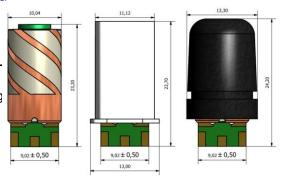
# MWSL-1252

"The dielectric-loaded helical antenna solution"

L1 GPS miniature dielectric loaded antenna: PCB feed


## **APPLICATIONS**

- Asset Tracking
- · Hand Held Devices
- UAV/AUV
- Traffic Enforcement
- Emergency Location
- Seismic Monitors/Measuring
- Wildlife Tracking
- · Marine Tracking

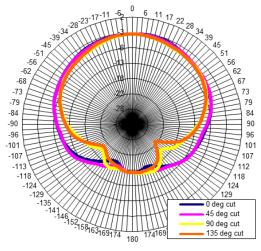


### **Product Description**

The MWSL1252 GPS L1 miniature dielectric-loaded antenna uses MARUWA's distinctive materials technology to provide circularly-polarized gain from a small volume, where the housing environment causes only a moderate degree of frequency down-tuning. For more tightly integrated applications the alternative MWSL1251 part should be selected. This product is designed for solder or spring connection to the host PCB and can be supplied with a plastic sleeve to provide mechanical protection and also to stabilise frequency in the presence of a wide variety of housing features and materials.



#### Elevation Gain ( $G_{\theta}$ ) For Azimuth ( $\phi$ )



### **Key Features**

- Designed for installation with 10mm gap from antenna side to host PCB ground-plane or for external installation with radome
- Filters against interference from cellular and ISM bands
- Balanced design rejects common mode noise from ground plane
- Solder-pad installation to device PCB

Design Specifications	Typical	Units
Туре	Quadrifilar-Helix	-
Free Space Frequency	1593.5	MHz
Embedded Frequency	1575.42	MHz
Efficiency (Free Space)	27%	Total spherical
Gain (RHCP)	-3	dBic at zenith
Beamwidth	>135	Degrees
Bandwidth	15	MHz
Axial Ratio	<2.0	at zenith
VSWR	<2.0:1	-
Impedance	50	Ohms
Operating Temp	-40→+85	dB
Overall dimensions	Refer to drawings	mm
Weight (excl radome/sleeve)	7	grams

MARUWA Co. Ltd. www.maruwa-g.com/e

MEDS1252X20B140101